

Spinnaker

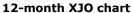
Need more information? Contact your State One advisor on 1300 651 898 or advice@stateone.com.au

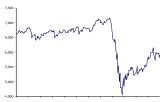
Sunday, 28 June 2020

Please see disclaimer at end of this document

Perth, Sydney ABN 95 092 989 083 | AFSL 247 100 Participant of ASX, Chi-X Australia, SSX & NSX

Issue 506





State One Research Products

Spinnaker

Free Weekly

Market Opener

Free Daily

For more research visit:

 $\underline{www.stateone.com.au/research}$

State One Stockbroking Ltd

Head Office Level 14,

172 St George's Terrace

Perth WA 6000

Tel: +61 (8) 9288 3388 or

1300 651 898

Email: advice@stateone.com.au Web: www.stateone.com.au

Global Wrap - 28 June 2020

World Markets	28/06/2020	21/06/2020	Wkly Chg	Mthly Chg	Yearly Chg
ASX 200	5904	5943	-0.6%	-0.6%	6.5%
S&P 500	3009	3098	-2.9%	-3.6%	34.0%
FTSE 100	6159	6293	-2.1%	-3.5%	-11.1%
DAX30	12089	12331	-2.0%	-3.2%	-2.8%
Shanghai Composite	2980	2965	0.5%	2.1%	-7.3%
Nikkei 225	22512	22437	0.3%	-0.8%	20.0%
Hang Seng	24550	24644	-0.4%	0.9%	7.4%
Currency					
AUD/USD	0.6861	0.6910	-0.7%	0.1%	-2.3%
Commodities					
Oil (\$/bbl)	38.2	40.6	-6.0%	2.4%	-34.4%
Gas (\$/gal)	1.5	1.7	-11.7%	-15.2%	-35.5%
Iron Ore (\$/t)	0.0	53.9	-100.0%	-100.0%	-100.0%
Copper (\$/t)	5986	5836	2.6%	8.8%	2.5%
Lead (\$/t)	1778	1778	0.0%	4.8%	-23.7%
Zinc (\$/t)	2015	2073	-2.8%	0.3%	-26.6%
Aluminium (\$/t)	1582	1587	-0.3%	3.7%	-8.6%
Nickel (\$/t)	12709	12855	-1.1%	-0.8%	11.8%
Tin (\$/t)	16990	16858	0.8%	5.0%	-20.6%
Gold (\$/oz)	1780	1753	1.6%	4.4%	51.9%
Silver (\$/oz)	18.2	18.0	0.8%	1.2%	6.3%
Platinum (\$/oz)	819	830	-1.3%	-4.8%	-12.6%
Wheat (\$/t)	475.750	485.500	-2.0%	-7.1%	16.5%

Source: Iress

Key points

- 1. The week in review
- 2. What happened on Friday
- 3. What to watch this week

The week in review

Equity market rallies and tumbles through the week affirmed the 'kangaroo market' classification, while rising coronavirus cases increased the risk of secondary lockdown measures, challenging the notion of a V-shaped recovery.

In the US, the NASDAQ Composite Index reached its 21st record high for the year on Tuesday, followed by a fall of more than 2% the next day.

European indexes fell under the weight of USD 3.1 billion in tariffs from Washington after reaching fresh highs on Tuesday.

The US Federal Reserve ordered the nation's largest banks to cap dividends and suspend share buybacks after its annual stress test, while US bank regulations were eased to allow banks to invest in risk assets using their balance sheets.

The MSCI World Index (AUD) is down 0.4% for the week and the S&P 500 Index is down 0.5% for the week.



While the International Monetary Fund upgraded Australia's economic outlook this week, the Australian Bureau of Statistics reported that job vacancies fell to a record low of 43% in the May quarter. The S&P/ASX All Ordinaries Accumulation Index closed down 0.8% for the week.

Markets on Friday

In the US the **Dow** slid 730.05 points, or 2.84%, to close at 25,015.55. The S&P 500 dropped 2.42% to 3,009.05. The **Nasdag Composite** closed 2.59% lower at 9,757.22.

A recent surge in coronavirus cases sent stocks tumbling as investors worried this resurgence could further damage the economy, CNBC reported.

Texas and Florida rolled back some reopening measures in those states as coronavirus cases and hospitalisations continued to rise.

Bank shares were under pressure after the Federal Reserve released its annual stress test results. Goldman Sachs dropped 8.65% and JPMorgan Chase fell 5.48%. Wells Fargo closed 7.42% lower. Shares of **United** and **American Airlines** — which stand to benefit from the economy reopening closed lower by 5.19% and 6.00%, respectively.

In corporate news on Friday Amazon announced it is shelling out more than \$1 billion on self-driving car **company Zoox**, one of its most expensive acquisitions ever.

But CEO Jeff Bezos is going to have to invest many multiples of that to bring the nascent technology to market.

The deal, which was announced on Friday and had been in the works for months prior, pits Amazon squarely against Alphabet (Google) spinout Waymo, GM's Cruise, Uber, Tesla and even Apple, which is doing its best to keep its self-driving project secretive.

Waymo raised \$2.25 billion in outside funding in March, its first external financing, in preparation for the long haul.

Stocks in **Asia** mostly rose on Friday as the coronavirus situation stateside continued to be monitored by investors.

In Japan, the Nikkei 225 rose 1.13% to close at 22,512.08 as shares of conglomerate Softbank Group jumped 3.04%. South Korea's **Kospi** also gained 1.05% to close at 2,134.65.

Hong Kong's Hang Seng index bucked the overall trend regionally as it slipped 0.77% as of its final hour of trading, with shares of Chinese tech giant Alibaba dropping nearly 3%.

Markets in China were closed on Friday for a holiday.

European markets advanced on Friday despite surging coronavirus cases in the US and further warnings about a second market meltdown from the International Monetary Fund (IMF).

The pan-European Stoxx 600 climbed 1.1% by early afternoon with tech stocks adding 2.3% to lead gains as all sectors and major bourses traded in positive territory.

A bank-inspired rebound added \$26 billion to the Australian sharemarket on Friday but the rally wasn't quite enough for the benchmark index to finish a volatile week in the black.

The **S&P/ASX 200** gained 86.4 points, or 1.5%, in the final session of the week to close at 5904.1.

The big four banks were winners, led by a 3.3% gain for **Westpac** to \$17.99.

Commonwealth Bank added 2.4% to \$69.27, ANZ rose 3% to \$18.80, and NAB gained 2.7% to \$18.40. The big miners also piled on gains with BHP rising 2.9% to \$36.05, Rio Tinto 2% to \$98.99 and Fortescue Metals 2.2% to \$14.18.

It wasn't enough, however, to wipe Thursday's heavy losses completely from the board.

There were 156 companies higher and 37 lower on Friday, with **Qantas** the worst of the bunch.

The national airline shed 9.1% to \$3.81 after resuming trade following its \$1.36 billion institutional placement.

On Thursday, the firm had announced plans to reduce its pre-crisis workforce by at least 6,000 roles as part of steps to recover from the coronavirus pandemic.

Energy stocks closed 2% higher after an oil price rebound and property stocks added 1.5% for the session.



Woolworths and Coles gained 0.9% and 1.2% respectively after announcing they would be reinstating purchasing limits on toilet paper.

Blood giant CSL weighed the health sector down with a 0.4% decline to \$292.74.

Dampening sentiment on Friday were reports that Australia's deficit ballooned to nearly \$65 billion in May, with revenues plummeting and spending skyrocketing in response to the pandemic.

This coming week British GDP and euro zone CPI will be released on Tuesday. Deputy Governor of the Reserve Bank of Australia Guy Debelle will also present a speech on Tuesday. The Australian and US trade balance will be announced on Thursday, then Australian retail sales will be released on Friday.



Economic Calendar 29/06/2020 - 3/07/2020

Monday June 29 20	020	Actual	Previous	Consensus	Forecast		
05:00 PM 🔼 EA	Business Confidence JUN		-2.43		-2		Ŷ
Tuesday June 30 2	020	Actual	Previous	Consensus	Forecast		
09:00 AM CN	NBS Manufacturing PMI JUN		50.6		49.7		٨
02:00 PM SIS GB	GDP Growth Rate YoY Final Q1		1.1%	-1.6%	-1.6%	••••	
02:00 PM GB	GDP Growth Rate QoQ Final Q1		0.0%	-2%	-2%	1	•
03:00 PM ES	GDP Growth Rate YoY Final Q1		1.8%	-4.1%	-4.1%	••••	•
03:00 PM ES	GDP Growth Rate QoQ Final Q1		0.4%	-5.2%	-5.2%		À
Wednesday July 01	2020	Actual	Previous	Consensus	Forecast		
07:01 AM	Gfk Consumer Confidence JUN		-36		-32		
07:50 AM ■ JP	Tankan Large Manufacturers Index Q2		-8		-40	•	•
09:45 AM CN	Caixin Manufacturing PMI JUN		50.7		49.8		•
01:00 PM • JP	Consumer Confidence JUN		24.0		30	h	٨
Thursday July 02 2	020	Actual	Previous	Consensus	Forecast		
08:30 PM	Balance of Trade MAY		C\$-3.25B				À
08:30 PM US	Balance of Trade MAY		\$-49.4B		\$ -52.9B		٨
08:30 PM S	Non Farm Payrolls JUN		2509K		-600K		Ţ
Friday July 03 2020)	Actual	Previous	Consensus	Forecast		
09:30 AM 🔤 AU	Balance of Trade MAY		A\$8.8B			li	ŵ

 $Source: \underline{www.tradingeconomics.com}$

Economic Calendar 6/07/2020 - 10/07/2020

Monday July 06 2020	Actual	Previous	Consensus	Forecast		
10:00 PM		39.1		43	1	
Tuesday July 07 2020	Actual	Previous	Consensus	Forecast		
12:30 PM AU RBA Interest Rate Decision		0.25%		0.25%	\searrow	
Thursday July 09 2020	Actual	Previous	Consensus	Forecast		
09:30 AM CN Inflation Rate YoY JUN		2.4%		3.2%	In.	
02:00 PM		€3.5B		€21.1B	dit.	•

 $Source: \underline{www.tradingeconomics.com}$

All Ords Top 10 Week Ending 26 June 2020

10 Best Performing Stocks Weekly (%)			10 Worst Performing Stocks Weekly (%)			
WSA	Western Areas Ltd	22.0	MSB	Mesoblast Limited	-19.8	
SAR	Saracen Mineral	13.6	CTD	Corp Travel Limited	-18.8	
FPH	Fisher & Paykel H.	10.2	FLT	Flight Centre Travel	-16.8	
PRU	Perseus Mining Ltd	9.9	WEB	Webjet Limited	-15.1	
SFR	Sandfire Resources	9.8	OML	Ooh!Media Limited	-14.9	
ORADA	Orora Limited	8.8	PRN	Perenti Global Ltd	-14.3	
SLR	Silver Lake Resource	8.0	AVHDA	Avita Therapeutics	-14.2	
RMD	ResMed Inc.	7.4	CGF	Challenger Limited	-13.5	
MIN	Mineral Resources.	7.2	EML	EML Payments Ltd	-13.1	
GOR	Gold Road Res Ltd	6.6	QAN	Qantas Airways	-12.8	

Source: IRESS

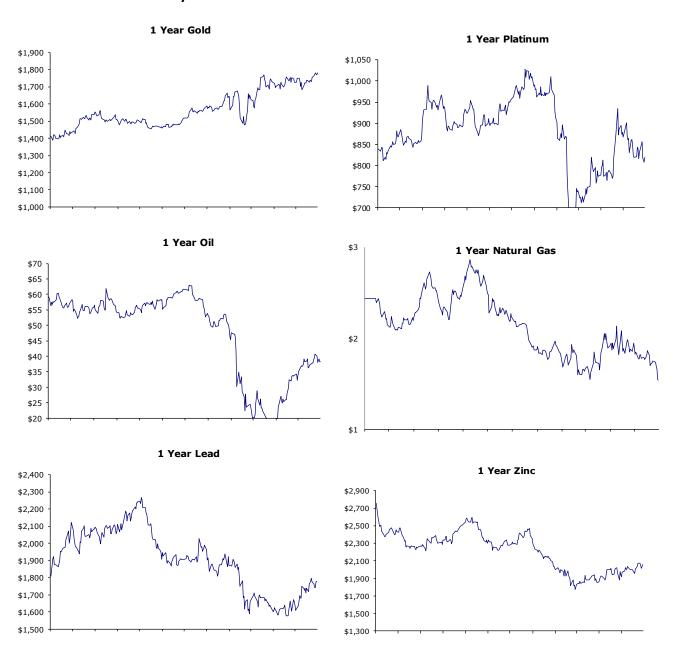
S & P Indices Week Ending 26 June 2020

S&P Indices	28/06/2020	21/06/2020	Wkly Chg	Mthly Chg	Yearly Chg
S&P 200 Energy	7423	7755	-4.3%	-7.8%	-16.5%
S&P 200 Materials	13279	13012	2.0%	-1.5%	34.1%
S&P 200 Industrials	5737	5994	-4.3%	-4.9%	12.4%
S&P 200 Consumer Disc.	2409	2449	-1.6%	0.3%	15.0%
S&P 200 Consumer Staples	12291	12445	-1.2%	1.5%	43.7%
S&P 200 Healthcare	42550	41952	1.4%	2.6%	120.7%
S&P 200 Financials	4818	4843	-0.5%	0.9%	-24.4%
S&P 200 Info Technology	1552	1595	-2.7%	0.3%	99.6%
S&P 200 Telecommunicatic	1168	1194	-2.2%	-2.2%	-33.5%
S&P 200 Utilities	7703	7788	-1.1%	-1.1%	2.2%
S&P 200 Property Trusts	1251	1276	-2.0%	-1.9%	-6.8%
S&P 200 Financials ex PT	5374	5402	-0.5%	0.9%	-24.4%

Source: IRESS

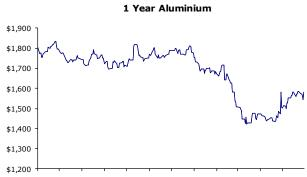


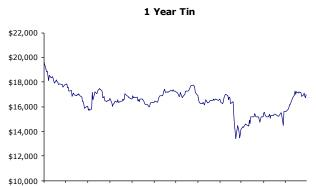
1 Year Commodity Price Charts



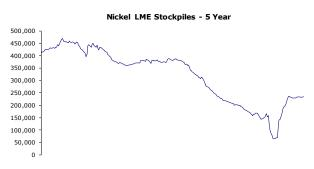


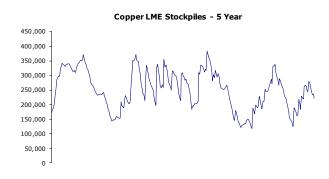






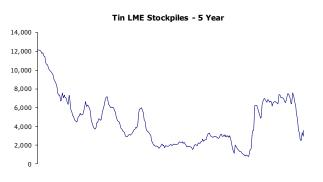
5 Year Metals Stockpiles















Alan Hill Executive Chairman Phone: +61 8 9288 3388 ahill@stateone.com.au

Morris Levitzke Equities Advisor Phone: +61 8 9288 3315 mlevitzke@stateone.com.au

Dawn Chia Business Development Manager Phone: +61 8 9288 3336 dawn.chia@stateone.com.au Ric Heydon
Equities & Derivatives Advisor

Phone: +61 8 9288 3307 rheydon@stateone.com.au

Graeme Johnson Equities & Derivatives Advisor Phone: +61 8 9288 3316 gjohnson@stateone.com.au

David Zhang Equities Advisor Phone: +61 2 9024 9130 dzang@stateone.com.au Mark Sullivan Institutional Dealer Phone: +61 2 9024 9134 msullivan@stateone.com.au

Yitz Barber
Equities Advisor
Phone: +61 2 9024 9124
vbarber@stateone.com.au

David Brennan Senior Investment Analyst Phone: +61 2 9024 9142 dbrennan@stateone.com.au Thomas Tan Equities Advisor

Phone: +61 2 9024 9131 ttan@stateone.com.au

Tammie Wong Equities Advisor

Phone: +61 2 9024 9133 twong@stateone.com.au

General Advice Warning

The contents of this document have been prepared by State One Stockbroking Ltd (ABN 95 092 989 083, Australian Financial Services License ("AFSL") 247100) without taking account of your objectives, financial situation or needs. To the extent that any of the content constitutes advice, it is general advice. You should, before taking any action to acquire or deal in, or follow a recommendation (if any) in respect of any of the financial products or information mentioned in this document, consult your own investment advisor to consider whether that is appropriate having regard to your own objectives, financial situation and needs.

Whilst State One Stockbroking Ltd believe the data and content contained in this document is based on information which is believed to be reliable, its accuracy and completeness are not guaranteed and no warranty of accuracy or reliability is given or implied and no responsibility for any loss or damage arising in any way for any representation, act or omission is accepted by State One Stockbroking Ltd or any of their officers, agents or employees. Some material is copyright and published under licence from ASX Operations Pty Limited ACN 004 523 782 ("ASXO").

If applicable, you should obtain the Product Disclosure Statement relating to the relevant financial product mentioned in this document (which contains full details of the terms and conditions of the financial product) and consider it before making any decision about whether to acquire the financial product.

For more information please refer to the State One Stockbroking Ltd Financial Services Guide (FSG) on our website: www.stateone.com.au

Disclosure

The directors and associated persons of State One Stockbroking Ltd may have an interest in the financial products discussed in this document and they may earn brokerage, commissions, fees and advantages, pecuniary or otherwise, in connection with the making of a recommendation or dealing by a client in such financial products.

This research at all times remains the property of State One Stockbroking Ltd and is not for public circulation or reproduction whether in whole or in part and is not to be disclosed to any person other than the intended recipient, without obtaining prior written consent.