


Participant of ASX, Chi-X, Sydney Stock Exchange

Level 14 172 St Georges Terrace PERTH WA 6000 PO Box 7625 CLOISTERS SQUARE WA 6850 ROYAL EXCHANGE NSW 1225 P: +61 8 9288 3388

Suite 606, Level 6 83 York Street SYDNEY NSW 2000 PO Box R1931 P: +61 2 9024 9100

# **Daily Resources Overview**

Daily Resources Overview						
Commodity price me						Thursday 21 September 2017
Commodity	Price	1D %ch	1M %ch	1Y %ch	YTD %ch	
Precious Metals (COMEX	1302.83	0.5	12	0.2	14.4	Gold & Silver (US\$/oz) US\$/bbi Oil & Gas US\$/MMBtu
Gold (US\$/oz) Silver (US\$/oz)	17.18	-0.5 -0.5	1.2 0.9	-0.2 -13.4	14.4 7.9	1,400   22   105   Brent crude (LHS)   4.50
Platinum (US\$/oz)	944.27	-0.7	-3.8	-10.2	4.5	1200 ACM . A 20
Industrial Metals (LME)						1,500 - Shar (BHS) 85 - 3.50
Copper (US\$/t)	6482.00	-0.1	0.5	35.9	17.4	1200
Aluminium (US\$/t)	2149.75	2.6	3.8	37.5	26.2	1200 170 170 18 65 1 10 170
Lead (US\$/t)	2445.00	2.0	4.7	23.9	22.3	1,100
Zinc (US\$/t)	3149.25	0.8	1.0	37.6	23.1	Gold (LHS)
Tin (US\$/t) Nickel (US\$/t)	20625.00 11310.00	-0.1 2.2	1.9 3.5	5.9 10.2	-2.4 13.5	1,000
Bulks	11310.00	2.2	5.5	10.2	10.0	and the same same same same same same same sam
Iron Ore (US\$/t)	69.65	1.2	-10.6	24.9	-11.7	
Coking Coal (US\$/t)	205.60	-0.3	5.7	-0.2	-9.0	
Thermal Coal (US\$/t)	99.44	1.3	4.2	40.9	5.3	
Energy			7.0	440	4.0	Copper (US\$/t) Aluminium (US\$/t)
Brent Crude (US\$/bbl) Natural Gas (US\$/MMBtu)	56 3.17	2.0 -1.1	7.3 7.8	11.3 -0.1	-4.3 -13.9	8,000   LME stocks   380,000   2,300   LME stocks   5,000,000
Uranium (US\$/Ib)	20.35	-1.1 -1.5	-2.6	-0.1 -18.4	-13.9 -0.5	(RHS) (thrnes) (RHS) (tonnes)
Softs		1.0		10.1	2.0	7,000
Wheat (USd/bu)	450	1.5	1.6	-6.8	-3.3	280,000
Sugar (USd/lb)	15	2.3	3.7	-26.7	-20.9	230,000 1,700
Corn (USd/bu)	350	0.5	-4.3	-8.0	-7.9	180,000 1,500
Soy (USd/bu)	970	0.5	3.4	-0.3	-1.9	M. A. S.
Cotton (USd/lb)	70	0.1	3.3	-1.1	-0.9	1,000,000
Other CRB Comdty Index	429	0.3	-2.1	6.8	1.4	gat
•			-2.1	0.0	1.4	
Global resource share price movement  Company Name Sector 1D %ch 1M %ch 1Y %ch YTD %ch						
Barrick Gold	Gold	-2.5	-1.0	4.2	3.1	Tin (US\$/f) Nickel (US\$/f)
Newmont	Gold	-1.2	5.0	-1.4	10.4	Tin (U\$\$/t) Nickel (U\$\$/t) 24,000   11,000   15,000   LME stocks   500,000
Goldcorp	Gold	-0.6	-0.8	-18.8	-6.1	(RHS) (tonnes)
Anglo Platinum	Platinum	1.1	1.3	-7.1	31.0	21,000 - 450,000
Anglo American	Diversified	0.2	1.1	50.9	11.6	7,000
BHP Billiton PLC Rio Tinto PLC	Diversified Diversified	0.6 -0.3	1.9 2.3	26.4 48.6	4.5 11.0	5,000
Teck Resources	Diversified	0.1	-8.4	13.9	0.1	15,000
Glencore	Diversified	0.8	2.3	80.0	27.9	LME Glocks (RHS) (tonnes) and Figure 300,000
Vale	Iron Ore	-2.1	4.5	113.6	31.4	12,000   6,000   250,000
Fortescue	Iron Ore	-1.8	-8.9	9.0	-9.5	of at the de de de de de de de de de
South32	Diversified	0.0	6.8	31.9	14.2	
China Shenhua	Coal	2.6	1.7	52.2	54.5	
Freeport McMoRan Antofagasta	Copper Copper	-2.1 0.4	0.2	42.5 91.5	7.5 39.8	Lead (US\$/t) Zinc (US\$/t)
Antoragasta Alcoa	Aluminium	2.8	25.8	124.7	69.2	2,600 T LME stocks 250,000 LME stocks 1,000,000
Chinalco	Aluminium	9.0	34.8	155.8	126.3	2400
Rusal	Aluminium	6.7	15.5	133.2	88.4	2,200 - 200,000 2,800 - 200,000
Norilsk Nickel	Nickel	1.1	11.3	10.1	-1.0	2,500
Timah PT	Tin	1.1	4.7	12.7	-17.2	2200
Boliden	Zinc	1.5	4.8	50.8	16.7	400,000
Cameco Arcelor Mittal	Uranium Steel	0.6 1.6	1.6 2.3	7.6 53.0	-11.8 7.8	1,600
1,400						
Cross-rate	Spot	1D %ch	: red = weakn 1M %ch	ess agains 1Y %ch	YTD %ch	the the de
AUD/USD	0.80	0.0	1.1	5.3	11.4	
USD/ZAR	13.33	0.0	-1.1	1.9	3.1	
USD/BRL	3.13	0.1	1.0	4.0	3.9	US\$4 Iron Ore & AUD/USD US\$46 Uranium
USD/CAD	1.23	0.0	1.9	6.3	9.0	100 7 [ 0.90 40 7 Uranium (LHS)
USD/RUB USD/CNY	58.24 6.57	-0.1 0.1	1.6	9.8	5.7	ALIDISD
USD/CNY 6.57 0.1 1.4 1.5 5.6  LME warehouse inventories					5.6	80 - MRS 35 -
Commodity	entories Tonnes	1D %ch	1M %ch	1Y %ch	YTD %ch	0.80 30 -
Copper	313,850	4.4	15.7	-9.8	-2.6	60 MANAGE
Aluminium	1,303,925	-0.2	1.3	-39.9	-2.0 -40.9	- 0.70
Lead	162,575	-0.1	9.8	-14.0	-16.6	40 - 20 - 20 -
Zinc	266,250	-0.5	7.3	-40.1	-37.8	20 Iron Ore (LHS) 0.60 15
Tin	2,035	5.4	4.6	-45.7	-45.7	20 Jan-16 May-16 Sep-16 Jan-17 May-17 Sep-17
Nickel	380,738	-0.7	-1.1	4.1	2.5	Q <sub>L</sub> b <sub>X</sub> b <sub>D</sub> Q <sub>L</sub> b <sub>Z</sub> b <sub>D</sub>
		- 10				




## **Precious Metals Commentary**

Gold prices were modestly lower in U.S. early-afternoon trading Wednesday, in the wake of an FOMC statement that has been deemed friendly to the U.S. monetary policy hawks. The Federal Reserve's Open Market Committee (FOMC) meeting ended Wednesday afternoon with a statement that showed no interest rate change, as expected. The statement said the Fed will start to shrink its US\$4.5 trillion balance sheet (holdings of US Treasury bonds and MBSs) by \$10 billion a month starting in October. That rate will progressively increase until the balance sheet declines by at least US\$1 trillion.

The Fed also kept its interest rates unchanged in a target range of 1% to 1.25%, but signalled that another rate hike is possible in (December) 2017. The marketplace read that as favouring the monetary policy hawks. The announcement that there will, in fact, be another interest rate hike is highly supportive of the dollar. It is inversely extremely bearish for gold prices, as well as any commodity paired in dollars, such as all the precious metals and oil. The policy statement also highlighted that hurricanes the U.S. saw recently are "unlikely to materially alter the course of the national economy over the medium term." Economists said the Fed announcement didn't have a lot of surprises, but markets are reacting to the news of a possible third rate hike this year. Source: Kitco

#### 2 Year Gold London Fix PM Daily with 30 and 200-day moving averages






## **AUSTRALIA MARKET COMMENTARY**

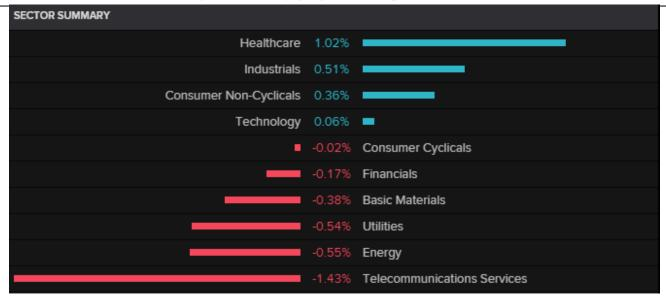
Australian shares trimmed early losses to close marginally lower on Wednesday, helped by gains in health care and industrial stocks, and as some banks climbed back from heavy fall earlier in the session. The S&P/ASX 200 index fell 0.1% (4.5 points) to close at 5,709.10. Commonwealth Bank of Australia scrambled back from a 0.8% drop early on to finish slightly higher, while Westpac Banking Corp and Australia and New Zealand Banking Group Ltd closed down about 0.6% each. The benchmark financial index fell as much as 0.9% in the session after ANZ said in a note it sees the Reserve Bank of Australia tightening the cash rate by 50 basis points to 2% in 2018, reversing the rate cuts of 2016 and taking the real (inflation adjusted) cash rate back to zero.



S&P/ASX 200 Daily chart (Source: Thomson Reuters)

The best performers of the session were Seven Group Holdings Ltd (ASX: SVW), which rose 9.8%, Brambles Ltd (ASX: BXB) 4.3% and Harvey Norman Holdings Limited (ASX: HVN) was up 2.9%. The worst performers of the session were TPG Telecom Ltd (ASX: TPM), which fell 6.7%, Asaleo Care (ASX: AHY) 4.3% and Genworth Mortgage Insurance Australia (ASX: GMA) was down 3.0%.






Sector summary (Source: Thomson Reuters)

Seven Group Holdings Ltd (ASX: SVW) surged about 8.8% on September 20, 2017, while the group has bagged a binding agreement to acquire the remaining 53.3% of securities in Coates Hire (equipment hire company) that it does not already own from Carlyle and other minority owners. The acquisition deal will be supported by Seven's existing debt facilities, earnings and cash flow, including proceeds from the sale of WesTrac operations, and is expected to be worth \$517 million. Seven Group said the deal results in a 15% accretion to full year 2017 underlying earnings per share, a 91% increase in free cash flow per share on 2017 basis, and will increase pro-forma FY17 EBITDA from \$328 million to \$611 million and pro-forma EBIT from \$297 million to \$415 million.



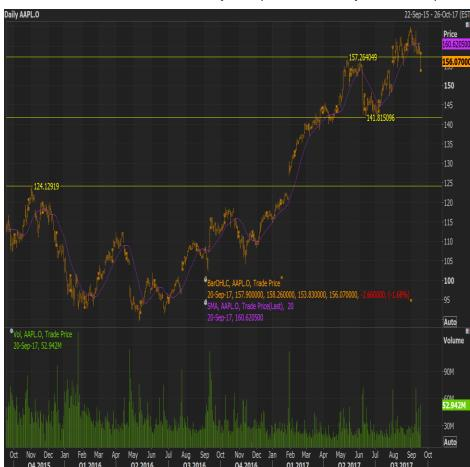
SVW Daily chart (Source: Thomson Reuters)



## **US MARKET COMMENTARY**

The S&P 500 and Dow clocked fresh record highs on Wednesday led by a rally in energy stocks and gains in financials that benefitted as the Federal Reserve signalled it could still lift rates one more time this year. After dipping into the red after the Federal Reserve's latest policy pronouncements, the S&P 500 and Dow Jones Industrial Average managed to bounce back to hit new closing record highs by the end of trading on Wednesday.

The Dow Jones Industrial Average ended the day up 0.19 per cent to 22,412.6, lifted by gains for burger chain McDonald's, pharmaceutical giant Pfizer and aerospace manufacturer Boeing, while Apple weighed on the index with a 1.7 per cent decline on the back of weak reviews — and an admitted glitch — in its new Watch. The S&P 500 gained 0.08 per cent to 2,508.6. Energy and industrials sectors contributed most to the gains, while utilities, tech stocks and consumer non-cyclicals fells into negative territory. Financials also rallied after the central bank signalled left the door open for another rate rise this year. The tech-heavy Nasdaq Composite was bitten by Apple's fall, but climbed back from a midday slump to end the day down 0.08 per cent at 6,456.



APPLE Daily Chart (Source - Thomson Reuters)

Participant of ASX, Chi-X, Sydney Stock Exchange

#### **General Advice Warning**

The contents of this document have been prepared without taking account of your objectives, financial situation or needs. You should, before taking any action to acquire or deal in, or follow a recommendation (if any) in respect of any of the financial products or information mentioned in this document, consult your own investment advisor to consider whether that is appropriate having regard to your own objectives, financial situation and needs. Whilst State One Stockbroking Ltd believes information contained in this document is based on information which is believed to be reliable, its accuracy and completeness are not guaranteed and no warranty of accuracy or reliability is given or implied and no responsibility for any loss or damage arising in any way for any representation, act or omission is accepted by State One Stockbroking Ltd or any officer, agent or employee of State One Stockbroking Ltd. If applicable, you should obtain the Product Disclosure Statement relating to the relevant financial product mentioned in this document (which contains full details of the terms and conditions of the financial product) and consider it before making any decision about whether to acquire the financial product.

#### **Disclosure**

The directors and associated persons of State One Stockbroking Ltd may have an interest in the financial products discussed in this document and they may earn brokerage, commissions, fees and advantages, pecuniary or otherwise, in connection with the making of a recommendation or dealing by a client in such financial products. State One Stockbroking Ltd has also received a commission on the preparation of this research note. The Research Analyst who prepared this report hereby certifies that the views expressed in this research document accurately reflect the analyst's personal views about the company and its financial products. The research analyst has not been and will not be receiving direct or indirect compensation for expressing the specific recommendations or views in this report. This research at all times remains the property of State One Stockbroking Ltd. And as such cannot be reprinted, distributed, copied, posted on the internet, in part or whole, without written prior approval from the Executive Director of State One Stockbroking Ltd.

Alan Hill Executive Chairman Phone: +61 8 9288 3388 ahill@stateone.com.au

Morris Levitzke Equities Advisor Phone: +61 8 9288 3315 mlevitzke@stateone.com.au Ric Heydon Equities & Derivatives Advisor Phone: +61 8 9288 3307 rheydon@stateone.com.au

Graeme Johnson Equities & Derivatives Advisor Phone: +61 8 9288 3316 gjohnson@stateone.com.au

David Zhang Equities Advisor Phone: +61 2 9024 9130 dzhang@stateone.com.au Mark Sullivan Institutional Dealer Phone: +61 2 9024 9134 msullivan@stateone.com.au

Yitz Barber Equities Advisor Phone: +61 2 9024 9107 ybarber@stateone.com.au

David Brennan Senior Investment Analyst Phone: +61 2 9024 9142 <u>dbrennan@stateone.com.au</u> Thomas Tan
Equities Advisor
Phone: +61 2 9024 9131
ttan@stateone.com.au

Tammie Wong Equities Advisor

Phone: +61 2 9024 9133 twonq@stateone.com.au

Disclosure: State One Stockbroking Ltd ABN 95 092 989 083 is holder of AFS Licence Number 247100 and an ASX and Chi-X Market Participant. State One Stockbroking Ltd and/or its associated entities, directors, authorised representatives, employees and associated persons of State One may have an interest in the financial products discussed in this document and they may earn brokerage, commissions, fees and advantages, pecuniary or otherwise, in connection with the making of a recommendation or dealing by a client in such financial products. Further, State One Stockbroking Ltd and/or its affiliated companies may have acted as manager or co-manager of a public offering of any such securities or may have provided corporate finance to the companies referred to in the report. Whilst State One Stockbroking Ltd and its related companies believes information contained in this document is based on information which is believed to be reliable, its accuracy and completeness are not guaranteed and no warranty of accuracy or reliability is given or implied and no responsibility for any loss or damage arising in any way for any representation, act or omission is accepted by State One or any officer, agent or employee of State One Stockbroking Ltd or any related company. Nor do they accept any liability or responsibility arising in any way (including negligence) for errors in, or omissions from, this document or advice.