

# **Spinnaker**

Need more information? Contact your State One advisor on 1300 651 898 or advice@stateone.com.au

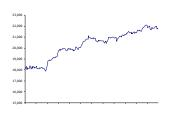
Sunday, 30 January 2022

Please see disclaimer at end of this document

Perth, Sydney ABN 95 092 989 083 | AFSL 247 100 Participant of ASX, Chi-X Australia, SSX & NSX

# 12-month XJO chart 7,000 6,000 5,000 4,000

#### 12-month Dow Jones chart



#### **State One Research Products**

Spinnaker Free
Weekly
Market Free
Opener Daily

## For more research visit:

www.stateone.com.au/research

#### State One Stockbroking Ltd

Head Office Level 14, 172 St George's Terrace Perth WA 6000 Tel: +61 (8) 9288 3388 or 1300 651 898

Email: advice@stateone.com.au Web: www.stateone.com.au

## Global Wrap - 30 January 2022

World Markets	30/01/2022	23/01/2022	Wkly Chg	Mthly Chg	Yearly Chg
ASX 200	6988	7176	-2.6%	-7.6%	26.1%
S&P 500	4432	4398	0.8%	-5.7%	97.3%
FTSE 100	7466	7466 7494		-0.7%	7.7%
DAX30	14050	13719	2.4%	3.6%	3.6%
Shanghai Composite	3361	3524	-4.6%	-6.3%	4.5%
Nikkei 225	26717	27588	-3.2%	-6.2%	42.4%
Hang Seng	23550	24966	-5.7%	2.8%	3.0%
Currency					
AUD/USD	0.6990	0.7183	-2.7%	-3.1%	1.7%
Commodities					
Oil (\$/bbl)	86.8	85.1	2.0%	11.5%	62.9%
Gas (\$/gal)	4.6	3.8	22.7%	25.0%	61.8%
Iron Ore (\$/t)	0.0	53.9	-100.0%	-100.0%	-100.0%
Copper (\$/t)	9678	9970	-2.9%	-1.0%	65.8%
Lead (\$/t)	2302	2394	-3.8%	-1.7%	-1.2%
Zinc (\$/t)	3645	3686	-1.1%	-0.4%	32.8%
Aluminium (\$/t)	3110	3080	1.0%	8.5%	79.6%
Nickel (\$/t)	22750	24000	-5.2%	8.9%	100.1%
Tin (\$/t)	42450	43900	-3.3%	6.9%	98.4%
Gold (\$/oz)	1787	1834	-2.6%	-2.1%	52.4%
Silver (\$/oz)	22.3	24.3	-8.3%	-3.8%	30.5%
Platinum (\$/oz)	1007	1035	-2.8%	0.5%	7.3%
Wheat (\$/t)	786.250	778.500	1.0%	3.4%	92.6%

Source: Iress

## **Key points**

- 1. US and Australian markets put aside rates fears on Friday
- 2. Iron ore price up on expectations of post-Winter Olympics demand lift
- 3. What to watch this coming week

**US stocks** rallied into the close on Friday to wrap up a roller-coaster week, buoyed by rebounding technology stocks.

The **Dow Jones Industrial Average** rose 564.69 points, or 1.7%, to 34,725.47. The **S&P 500** added 2.4% to close at 4,431.85 — its best session since June 2020. The **Nasdaq Composite** rallied 3.1% to 13,770.57.

Shares of **Apple** jumped nearly 7% after a stellar quarterly results, boosting the stock averages. The company reported its largest single quarter in terms of revenue ever, even amid supply challenges and the lingering effects of the pandemic.

Other Big Tech names **Microsoft, Amazon, Facebook-parent Meta** and **Google-parent Alphabet** all closed Friday higher after being beaten up earlier in the week, providing support to the indexes.

On the downside, **Chevron** shares fell around 3% after missing Wall Street earnings expectations. Dow component Caterpillar dipped about 5% even after it topped profit estimates.



The Dow finished the week 1.3% higher and the S&P 500 added 0.8% on the week, breaking a threeweek losing streak. The Nasdag Composite finished little changed week to date.

Investors on Friday continued to digest the Federal Reserve's pivot to tighter policy.

The Federal Open Market Committee indicated Wednesday that it likely soon raise interest rates for the first time in more than three years as part of a broader tightening of historically easy monetary policy. Markets are now pricing in five quarter-percentage-point interest rate hikes in 2022, though the longrange expectation for rates is little changed.

December's core personal consumption expenditures price index, the Fed's preferred inflation gauge, jumped 4.9% from the year prior, the Commerce Department reported on Friday. The PCE jump is higher than economists expected and the hottest reading since September 1983. Along with the inflation numbers, personal income rose 0.3% for the month, a touch lower than the 0.4% estimate.

Asian markets were mixed on Friday, following a volatile session on Wall Street on Thursday when investors reacted to comments from the Federal Reserve and US GDP data.

**US gross domestic product (GDP)** grew 6.9% in the fourth guarter of 2021 compared to the year before, beating analyst expectations despite a surge in omicron cases.

The **Nikkei 225** in Japan gained around 2.09% to close at 26,717.34 after falling nearly 3% on Thursday, while the Topix was up 1.8% at 1,876.89.

SoftBank Group shares rose 2.20% after the Japanese conglomerate announced Chief Operating Officer Marcelo Claure would leave the company after nine years.

Mainland Chinese markets fell: the Shanghai Composite slid 0.97% to close at 3,361.44, while the Shenzhen Component declined 0.53% to 13,328.06.

Hong Kong's Hang Seng index declined 1.05% in late afternoon trading.

Shares of Apple suppliers in Asia largely rose after the tech giant beat earnings estimates on Thursday stateside.

Despite this, the tech-focused Hang Seng Tech index lost 1.6%. Some Hong Kong-listed Chinese tech giants fell: JD.com was down 2.84%, while Xiaomi shed 1.33%.

Oil prices pulled back from seven-year highs this week, but remain elevated over fears that energy supplies in Europe from Russia could be disrupted because of tensions over the **Ukraine** border, which also impacted on European markets in particular.

US crude futures rose 0.68% during Asia trading hours to \$87.20 per barrel, while Brent crude increased 0.64% to trade at \$89.91 per barrel.

European stocks fell sharply on Friday, with the pan-European Stoxx 600 closing down by 1%. Mining stocks shed 2.8% to lead losses as almost all sectors bar retail and travel slipped into the red.

Earnings were a key driver of individual share price movement on Friday. Dutch lighting company Signify jumped nearly 11% after a strong set of results, while Swedish clothing giant H&M gained 5% after beating profit expectations.

At the bottom of the European blue chip index, German chemicals company **Henkel** dropped more than 11% after its earnings report.

French luxury goods conglomerate LVMH on Thursday said it saw a surge in demand for its fashion, handbags and jewellery products persisting into 2022 after a sharp acceleration in fourth-quarter sales growth to 20.04 billion euros (\$22.34 billion).

Economic data releases gave a mixed picture.

France's economy grew by 0.7% in the fourth quarter, Friday's preliminary figures showed, bringing the full-year growth rate to a five-decade high of 7% in 2021 following an 8% contraction in 2020. Spanish GDP grew 2% quarter on quarter, also exceeding consensus expectations and bringing annual growth to 5%.



However the German economy contracted by more than expected in the fourth quarter as renewed Covid-19 measures weighed on activity. GDP shrank 0.7% quarter-on-quarter. Europe's largest economy grew 2.8% in 2021, Friday's figures showed.

Meanwhile the European Commission's monthly economic sentiment index fell to 112.7 in January from a revised 113.8 in December, as industrial and services morale waned.

**Australian shares** ended a four-day losing streak on Friday as the positive earnings results on Wall Street gave markets a reprieve from last week's sell-off caused by a hawkish US Federal Reserve.

The local market opened 1.3% higher as strong quarterly results from **Atlassian** and **Apple** boosted sentiment as their shares jumped in after-hours trading (US time).

The strong open came despite all three major benchmarks falling on Wall Street, weighed down by **Tesla** shares dropping by more than 11% on Thursday after the company said it would not produce new model vehicles in 2022, and was not yet working on a \$25,000 electric car.

Shares in **Imugene** surged 10.5% to 31.5¢ on news it received a notice of grant from the European Patent Office in relation to its HER-Vaxx immunotherapy. The company also announced a new clinical trial supply agreement with Swiss pharmaceutical company Roche.

**AusNet** services shareholders voted an overwhelming 99.76% in favour of a \$18 billion takeover by a Brookfield-led group. The stock climbed 0.4% to \$2.59.

The price of **iron ore** edged 0.5% higher to \$US138.75 a tonne as traders prepared for a pick-up in demand after the Beijing Winter Olympics which starts next Friday.

**Rio Tinto** firmed 4.1% to \$113.76, **Champion Iron** climbed 8.8% to \$6.34, and **BHP** added 2.7% to \$46.92.

**Myer** surged 13.3% to 42.5¢ after a parcel of 31.7 million shares changed hands at a price of 45¢ per share. The buyer was understood to be billionaire retailer Solomon Lew.

All four major banks posted gains of more than 1%.

**Gold miners** were among the biggest laggards as the precious metal dropped below \$US1800 an ounce. **Ramelius Resources** tumbled 8% to \$1.31 and **Newcrest** fell 6.4% to \$21.50 after both reported quarterly results.

### This coming week

Investors will be closely watching the Reserve Bank of Australia's interest rate statement on Tuesday, especially after the US Fed's statement on Tuesday. RBA Governor Philip Lowe will deliver a speech on Wednesday. Australia's trade balance and building permits data will be out on Thursday, while in London the Bank of England will release its interest rate statement. On Friday the full RBA statement will be released and the often market-moving American non-farm payroll figure is due on Friday US time. Hong Kong is also slated to release its GDP report for the fourth quarter on Friday afternoon.

Sources: CNBC, AFR, FXStreet



# Economic Calendar 31/01/2022 - 4/02/2022

Monday Jan	nuary 31 202	2	Actual	Previous	Consensus	Forecast		
01:00 PM	• JP	Consumer Confidence JAN		39.1		39.5	.00	4
05:00 PM	III IT	GDP Growth Rate QoQ Adv Q4		2.6%	0.5%	0.6%		
05:00 PM	III IT	GDP Growth Rate YoY Adv Q4		3.9%	6.2%	6.3%	100	•
06:00 PM	■ EA	GDP Growth Rate QoQ Flash Q4		2.2%	0.3%	0.2%	- 11	
06:00 PM	■ EA	GDP Growth Rate YoY Flash Q4		3.9%	4.7%	4.2%	1.	
09:00 PM	■ DE	Inflation Rate YoY Prel JAN		5.3%	4.3%	4.4%	at	
	bruary 01 20	22	Actual	Previous	Consensus	Forecast		
11:30 AM	M AU	RBA Interest Rate Decision		0.1%	0.1%	0.1%		
03:45 PM	■ FR	Inflation Rate YoY Prel JAN		2.8%	2.4%	2.5%	.ill	
04:55 PM	■ DE	Unemployment Change JAN		-23K	-8K	-10K	400	
05:00 PM	III IT	Unemployment Rate DEC		9.2%		9.1%	u.l.	
06:00 PM	■ EA	Unemployment Rate DEC		7.2%	7.1%	7.2%	lin.	
11:00 PM	■ US	ISM Manufacturing PMI JAN		58.7	57.5	58	III	
11:00 PM	■ US	JOLTs Job Openings DEC		10.562M		10.52M		
Wednesday February 02 2022		Actual	Previous	Consensus	Forecast			
08:30 AM	<b>™</b> AU	RBA Chart Pack						
06:00 PM	■ EA	Inflation Rate YoY Flash JAN		5%	4.3%	4.5%	.all	Ą
06:00 PM	III IT	Inflation Rate YoY Prel JAN		3.9%		3.8%		Ŷ
09:15 PM	■ US	ADP Employment Change JAN		807K	208K	220K		
Thursday Fe	ebruary 03 2	022	Actual	Previous	Consensus	Forecast		
08:30 AM	<b>™</b> AU	Balance of Trade DEC		A\$9.423B		A\$ 13B	lin.	Ą
08:00 PM	<b>⊞</b> GB	BoE Interest Rate Decision		0.25%	0.5%	0.5%	_	Ą
11:00 PM	■ US	ISM Non-Manufacturing PMI JAN		62	59.3	61	.il.	
Friday Febru	uary 04 2022		Actual	Previous	Consensus	Forecast		
08:30 AM	<b>™</b> AU	RBA Statement on Monetary Policy						
09:30 PM	<b>[</b> ◆] CA	Unemployment Rate JAN		5.9%	6.2%	6%	II	Ą
09:30 PM	■ US	Non Farm Payrolls JAN		199K	155K	210K	d.	Ą
09:30 PM	■ US	Unemployment Rate JAN		3.9%	3.9%	3.9%	II.	

# Economic Calendar 7/02/2022 - 11/02/2022

Tuesday Feb	oruary 08 20	022	Actual	Previous	Consensus	Forecast		
08:30 AM	<b>™</b> AU	NAB Business Confidence JAN		-12			400	•
09:30 PM	CA	Balance of Trade DEC		C\$3.13B		C\$ 1.5B	ad	
09:30 PM	■ US	Balance of Trade DEC		\$-80.2B		\$-83.2B	411	
Wednesday	February 09	9 2022	Actual	Previous	Consensus	Forecast		
07:30 AM	MAU	Westpac Consumer Confidence Change FEB		-2%				
07:30 AM	MAU	Westpac Consumer Confidence Index FEB		102.2			th.	Ţ
12:30 PM	<b></b> ■ IN	RBI Interest Rate Decision		4%		4%	/	*
03:00 PM	■ DE	Balance of Trade DEC		€12B		€ 10.8B	.l	•
Thursday Fe	bruary 10 2	022	Actual	Previous	Consensus	Forecast		
09:30 PM	■ US	Core Inflation Rate YoY JAN		5.5%	5.9%	5.7%	ad	*
09:30 PM	■ US	Inflation Rate YoY JAN		7%	7.2%	7.1%	.all	*
Friday Febru	ary 11 2022	2	Actual	Previous	Consensus	Forecast		
03:00 PM	<b>≅</b> GB	Balance of Trade DEC		£0.626B		£ -3.1B	477	•
03:00 PM	<b>⊞</b> GB	GDP Growth Rate YoY Prel Q4		6.8%		6.6%		
03:00 PM	≣ <b>≣</b> GB	GDP Growth Rate QoQ Prel Q4		1.1%		1.2%	-,1.	
03:00 PM	∰ GB	GDP YoY DEC		8.0%		6.7%	nl	•
11:00 PM	■ US	Michigan Consumer Sentiment Prel FEB		67.2			Li	•

 $\textit{Source:}\ \underline{\textit{www.tradingeconomics.com}}$ 

# All Ords Top 10 Week Ending 28 January 2022

10 Best Performing Stocks Weekly (%)			10 Worst Performing Stocks Weekly (%)			
CDA	Codan Limited	11.2	SLR	Silver Lake Resource	-19.1	
UWL	Uniti Group Ltd	7.4	NVX	Novonix Limited	-18.3	
ING	Inghams Group	5.0	RRL	Regis Resources	-18.1	
CIA	Champion Iron Ltd	4.8	RMS	Ramelius Resources	-17.6	
RIO	Rio Tinto Limited	4.6	РВН	Pointsbet Holdings	-16.2	
KLS	Kelsian Group Ltd	4.3	EVN	Evolution Mining Ltd	-16.1	
IFL	Insignia Financial	4.1	MIN	Mineral Resources.	-15.8	
PMV	Premier Investments	4.0	WTC	Wisetech Global Ltd	-15.3	
AST	AusNet Services Ltd	3.2	NCM	Newcrest Mining	-14.9	
URW	Unibailrodawestfield	3.0	NST	Northern Star	-14.4	

Source: IRESS

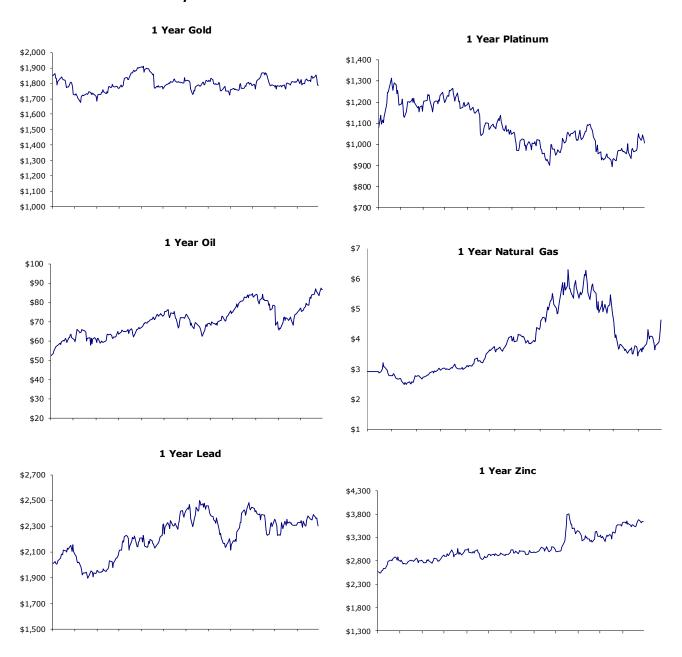
## S & P Indices Week Ending 28 January 2022

S&P Indices	30/01/2022	23/01/2022	Wkly Chg	Mthly Chg	Yearly Chg
S&P 200 Energy	8409	8561	-1.8%	1.6%	-5.4%
S&P 200 Materials	16947	17555	-3.5%	-1.3%	71.2%
S&P 200 Industrials	6151	6297	-2.3%	-8.8%	20.5%
S&P 200 Consumer Disc.	3182	3255	-2.2%	-11.1%	52.0%
S&P 200 Consumer Staples	12403	12407	0.0%	-8.2%	45.0%
S&P 200 Healthcare	39377	40615	-3.0%	-12.5%	104.2%
S&P 200 Financials	6224	6356	-2.1%	-7.1%	-2.3%
S&P 200 Info Technology	1682	1829	-8.0%	-20.7%	116.2%
S&P 200 Telecommunicatic	1490	1528	-2.5%	-8.8%	-15.1%
S&P 200 Utilities	6866	6901	-0.5%	0.5%	-8.9%
S&P 200 Property Trusts	1565	1599	-2.1%	-11.5%	16.7%
S&P 200 Financials ex PT	6941	7089	-2.1%	-7.1%	-2.3%

Source: IRESS

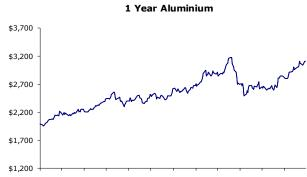


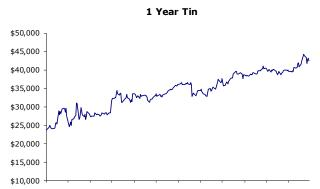
## **1 Year Commodity Price Charts**



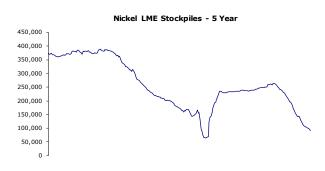


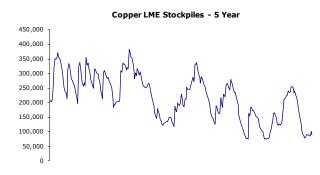




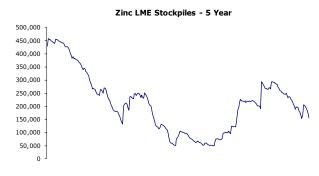


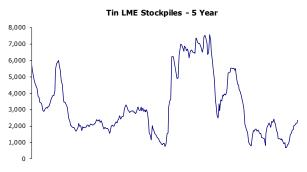
## **5 Year Metals Stockpiles**















Ric Heydon Equities & Derivatives Advisor Phone: +61 8 9288 3307 rheydon@stateone.com.au

Graeme Johnson
Equities & Derivatives Advisor
Phone: +61 8 9288 3316
<a href="mailto:qiohnson@stateone.com.au">qiohnson@stateone.com.au</a>

Mark Sullivan Institutional Dealer Phone: +61 2 9024 9134 msullivan@stateone.com.au

Yitz Barber Equities Advisor Phone: +61 2 9024 9124 ybarber@stateone.com.au Thomas Tan Equities Advisor Phone: +61 2 9024 9131 ttan@stateone.com.au

Tammie Wong
Equities Advisor
Phone: +61 2 9024 9133
twonq@stateone.com.au

Morris Levitzke Equities Advisor Phone: +61 8 9288 3315 mlevitzke@stateone.com.au

David Zhang Equities Advisor Phone: +61 2 9024 9130 dzang@stateone.com.au

#### **General Advice Warning**

The contents of this document have been prepared by State One Stockbroking Ltd (ABN 95 092 989 083, Australian Financial Services License ("AFSL") 247100) without taking account of your objectives, financial situation or needs. To the extent that any of the content constitutes advice, it is general advice. You should, before taking any action to acquire or deal in, or follow a recommendation (if any) in respect of any of the financial products or information mentioned in this document, consult your own investment advisor to consider whether that is appropriate having regard to your own objectives, financial situation and needs.

Whilst State One Stockbroking Ltd believe the data and content contained in this document is based on information which is believed to be reliable, its accuracy and completeness are not guaranteed and no warranty of accuracy or reliability is given or implied and no responsibility for any loss or damage arising in any way for any representation, act or omission is accepted by State One Stockbroking Ltd or any of their officers, agents or employees. Some material is copyright and published under licence from ASX Operations Pty Limited ACN 004 523 782 ("ASXO").

If applicable, you should obtain the Product Disclosure Statement relating to the relevant financial product mentioned in this document (which contains full details of the terms and conditions of the financial product) and consider it before making any decision about whether to acquire the financial product.

For more information please refer to the State One Stockbroking Ltd Financial Services Guide (FSG) on our website:

#### Disclosure

The directors and associated persons of State One Stockbroking Ltd may have an interest in the financial products discussed in this document and they may earn brokerage, commissions, fees and advantages, pecuniary or otherwise, in connection with the making of a recommendation or dealing by a client in such financial products.

This research at all times remains the property of State One Stockbroking Ltd and is not for public circulation or reproduction whether in whole or in part and is not to be disclosed to any person other than the intended recipient, without obtaining prior written consent.